

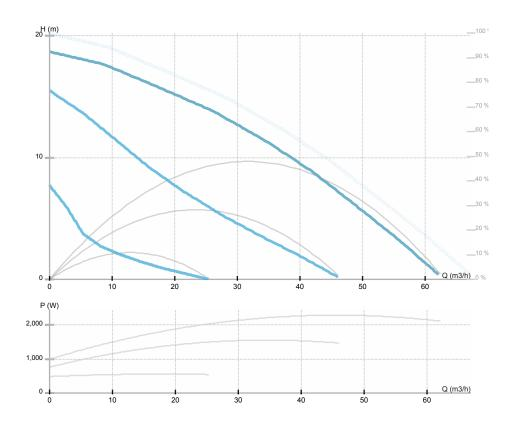


979524580

GHNbasic II / Three speeds circulation pumps with flanges Heating/cooling

GENERAL

| Product number | 979524580 | | | |
|-------------------|--------------------------|-------|----------|--|
| Product name | GHNbasic II 80-190F PN10 | | | |
| Seal type | | | | |
| Net weight | 34.50 kg | | | |
| Head max. (H max) | 18.62 m | H min | 0.0 m | |
| Flow max. (Q max) | 62.5 m3/h | Q min | 0.0 m3/h | |
| | % | | | |
| Noise | dB(A) | | | |



ELECTRICAL DATA

| Supply voltage | |
|--------------------|----------|
| Mains frequency | 50 Hz |
| Power input max. | 2272 W |
| Speed max. | 2880 rpm |
| Insulation class | 200 °C |
| Current max. | 3.9 A |
| Protection class | IP44 |
| Thermal protection | |
| Frame size | |
| Motor IE class | |

INSTALLATION

| Pumped liquid | water VDI 2035, glycol 50% |
|---------------------|-------------------------------|
| Liquid temperature | -10.0 ÷ 120.0 °C |
| Ambient temp.range | 40 °C |
| Port-to-port length | 360 mm |
| Pipe connection | 80 |
| Pressure rating | |
| Connection | |
| Max operating | 1,0 |
| pressure | |

MATERIAL

| Bearing | Graphite |
|------------|----------------|
| Impeller | AISI 304 |
| Hydraulics | gray cast iron |
| Shaft | AISI 431 |



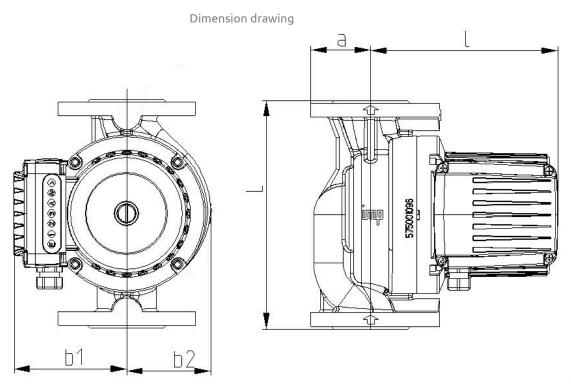
979524580 GHNbasic II / Three speeds circulation pumps with flanges Heating/cooling







979524580 GHNbasic II / Three speeds circulation pumps with flanges Heating/cooling



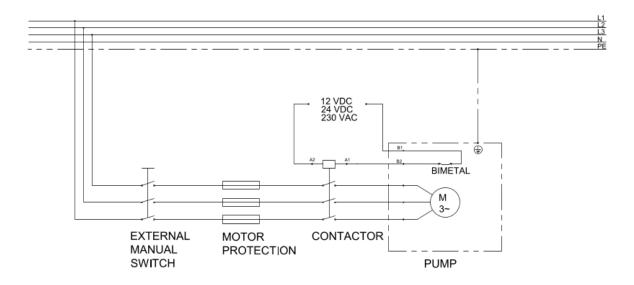
DN=80 L=360 a=100 l=259 b1=130 b2=129,5 R=1/4

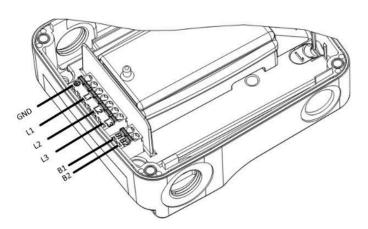




979524580 GHNbasic II / Three speeds circulation pumps with flanges Heating/cooling

Electrical wiring









979524580
GHNbasic II / Three speeds circulation pumps with flanges
Heating/cooling

GHNbasic II 80-190F PN10 is a circulation pump with manual three-stage regulation of the number of revolutions of the rotor, suitable for heating, cooling, ventilation and air conditioning systems. The pump has an asynchronous three-phase electric motor with a built-in bimetallic switch. Depending on the state of the bimetallic switch, the external control system may shut down the pump in case of overheating. The electrical installation must be equipped with a protective device to disconnect the electric motor from the power source, made in accordance with local electrical safety regulations. For the normal operation of the pump, it is necessary to provide a medium that is pure water or a mixture of pure water and antifreeze in accordance with the applicable standards on the quality of water in heating systems, for example the German standard VDI 2035. If the glycol content in the mixture is higher than 20%, it is recommended to check the pump parameters. Temperature range of the pumped medium: -10...+120 °C.

Operating point:

Flow: 0 m3/hHead: 0 m

Head and flow tolerances according to ISO 9906-2015.

Electrical data:
• Voltage: ???

• Maximum current: 3.9 A

Installation data:

• DN: 80

• Installation length: 360 mm

Net weight: 34.5 kg

The pump is available with flange (PN 6/10) connection. The hydraulic casing of the pump is made of gray cast iron, protected by a cataphoretic coating, which contributes to greater resistance of the pump to the medium. The rotor can is made of one piece of AISI 316 stainless steel without welding, the rotor cladding is made of AISI 316 stainless steel, the pump shaft is made of AISI 431 stainless steel. The impeller is made of AISI 304 stainless steel, the bearings are made of graphite.